

UPDATE 5 YEAR CIP

DECEMBER 2018

EPIA 5 YEAR CIP

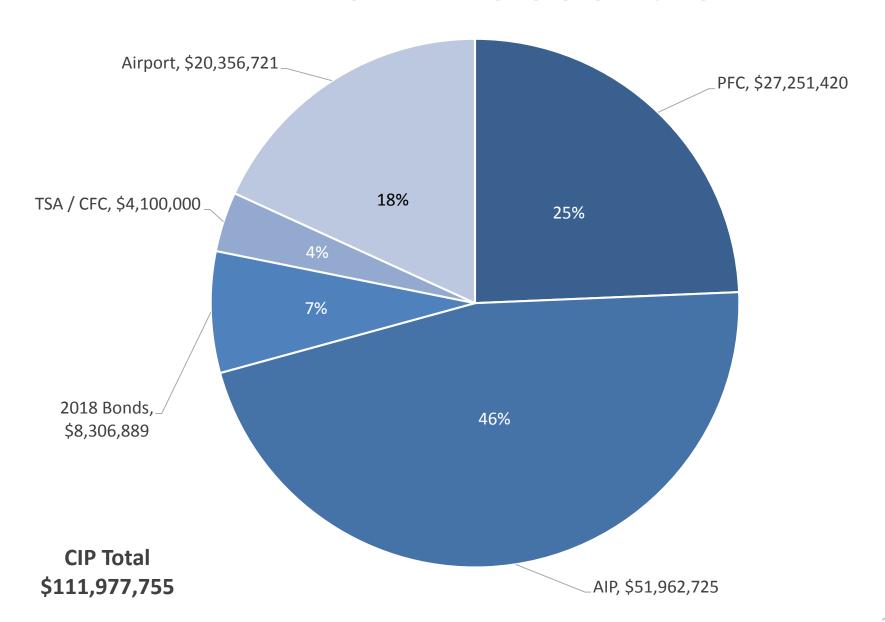
November 2018

Strategic Plan Goal:

- 1) Create an Environment Conducive to Strong Sustainable Economic Development
 - 1.4 Grow the core business of air transportation
- 3) Promote the Visual Image of El Paso
 - 3.2 Improve the visual impression of the community
- 7) Enhance and Sustain El Paso's Infrastructure Network
 7.2 Improve competitiveness through infrastructure
 - improvements impacting the quality of life



EPIA FUNDING SOURCES



PROGRAMMED PROJECTS

	Project Costs												
Capital Projects		otal Project Syear CIP FY 2019 Project 2020 to 202 Budget Cost Project Cost			Totals FY 19 to FY 23 (5 Year CIP)								
	Budget		Project Cost	PFC#7	PFC#8	PFC#9	AIP	2018 Bonds	Other (OTA / CFC)	Airport			
Automatic Commercial Vehicle Tracking - Taxis and Shuttles	200,000	200,000	200,000								200,00		
Perimeter Roads	5,208,074	5,208,074	5,208,074	-	1	-	-	4,381,267	-	-	826,80		
Mill & Replace Runway 8R-26L (Design)	500,000	500,000		500,000							500,00		
Vill & Replace Runway 8R-26L	8,820,000	8,820,000		8,820,000			-	7,938,000			882,00		
ARFF Safety Equipment	40,000	40,000	•	40,000	•		-	36,000	-	-	4,00		
NASA Improvements (To include Roof & Wash Rack)	900,000	900,000	450,000	450,000							900,00		
T Capital Enterprise Fund Recovery	1,761,008	798,882	266,294	532,588		-	-	-	-	-	798,88		
Ferminal Ramp Light Upgrade	2,000,000	2,000,000	-	2,000,000	-	-	1,800,000	-	-	-	200,00		
Cargo Ramp Light Upgrade	1,500,000	1,500,000		1,500,000			1,350,000				150,00		
Airport Industrial Park Monuments	350,000	337,640	337,640	-	٠	٠		•	•	-	337,64		
tollup Door Replacement	250,000	250,000	250,000	-						-	250,00		
Relocation of TWY M (Design)	546,136	546,136		546,136	•	1	-	491,522		-	54,61		
Relocation of TWY M	4,731,174	4,731,174	-	4,731,174	•	-	-	4,258,057	-	-	473,11		
Burnway Turn-offs (TWY S, T, U, V, F)	5,270,100	5,270,100		5,270,100		-	527,010	4,743,090		-			
RWY 8 APCH / 5-Node Intersection Remediation (Design)	914,618	914,618	914,618		•	•	-	823,156	•	-	91,40		
RWY 8 APCH / 5-Node Intersection Remediation	8,231,565	8,231,565		8,231,565	•	•		7,408,408		-	823,1		
axiway U from Customs Ramp to Twy V (Mill and Overlay) (Design)	130,000	130,000		130,000		-		117,000	-	-	13,00		
Taxiway U from Customs Ramp to Twy V (Mill and Overlay)	1,170,000	1,170,000		1,170,000	•		117,000	1,053,000		-			
Reconstruct TWY "K2" & "J" North of TWY "K", & New Connector from Ramp to TWY 'J" (Design)	800,000	800,000	800,000		,	,	-			-	800,00		
Reconstruct TWY "K2" & "J" North of TWY "K", & New Connector from Ramp to TWY 'J"	6,292,610	6,292,610		6,292,610		-	307,096	5,509,751			475,7		
teconstruct & Mill/Replace TWY "K1" & New Connector from Ramp to TWY "J" Design)	800,000	800,000		800,000				720,000			80,0		
econstruct & Mill/Replace TWY "K1" & New Connector from Ramp to TWY "J"	6,794,410	6,794,410		6,794,410		-	3,353,410	3,441,000		-			
Totals	57,209,695	56,235,209	8,426,626	47,808,583			7,454,516	40,920,251			7,860,4		

include expenditures prior

56,235,209

New Projects:

- Perimeter Roads \$5,208,074
- Relocation of Taxiway "M" \$4,731,174
- RWY 8 APCH / 5-Node Intersection Remediation \$8,231,565

- Reconstruct TWY "K2" & "J" North of TWY "K",
 & New Connector from Ramp to TWY "J"-\$6,292,610
- Reconstruct & Mill/Replace TWY "K1" & New Connector from Ramp to TWY "J"- \$6,794,410

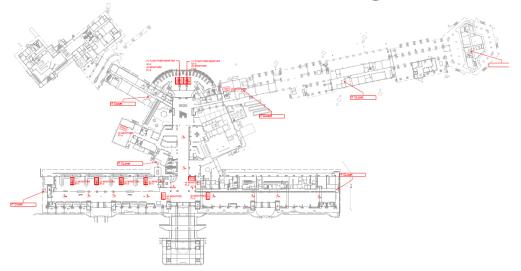
PROJECTS UNDER DESIGN

Realignment & Extension Of TWY "V"



PROJECTS UNDER DESIGN

Passenger Notification Systems







- Total Project Cost: \$2,202,553
 - PFC \$2,008,112
 - Airport \$194,441
- Wayfinding, informational directory, PA system upgrades, ticket and gate counters
- Project Dates: Jan 2019 –
 Aug 2019

PROJECTS UNDER DESIGN

	Project Costs												
Capital Projects	Total Project Budget	5 year CIP	FY 2019 Project Cost	2020 to 2023 Project Cost	Totals FY 19 to FY 23 (5 Year CIP)								
					PFC#7	PFC#8	PFC#9	AIP	2018 Bonds	Other (OTA / CFC)	Airport		
Convair Road and Old Rental Car Leaseholds	3,500,000	3,100,000	3,100,000	-	-		-	-	-	3,100,000	-		
Realignment & Extension of TWY V & Expansion of FBO Ramp	10,254,000	10,254,000	3,000,000	7,254,000	-	-	-	7,895,000	-		2,359,000		
Security Camera Upgrades	600,000	600,000		600,000			60,000	540,000				1	
Passenger Notification Systems (FIDS, BIDS, GIDS)	2,202,553	2,053,747	2,053,747	-	-	1,859,306	-	-		-	194,441	z	
Terminal General Improvements	3,700,000	3,417,808	1,417,808	2,000,000		-	-		1,500,000		1,917,808	Sig	
IET Learning Suite - SIDA Training and Record Keeping	200,000	200,000	200,000								200,000	2	
ARFF Remodel	2,409,255	2,409,255	2,409,255	-	-	1,303,336	-	•	840,480	-	265,439	1	
Lockheed Landscaping	550,000	550,000	-	550,000				-			550,000		
Parking Lot Infrastructure Improvements	1,250,000	1,250,000	750,000	500,000	-	-	-	-	-	-	1,250,000		
Totals	24,665,808	23,834,810	12,930,810	10,904,000		3,162,642	60,000	8,435,000	2,340,480	3,100,000	6,736,688		

include expenditures prior

23,834,810

New Projects:


- Realignment & Extension of TWY "V" and Expansion of FBO Ramp - \$10,254,000
- Lockheed Landscaping \$550,000



Airport Landscape Improvements




Airport Landscape Improvements





Runway 4-22 Reconstruction



- Total Project Cost: \$31,685,962
 - PFC \$17,732,737
 - AIP \$13,653,225
 - Airport\$300,000
- Primary Runway Reconstruct 10,600'
- Project Dates:October 1, 2018 –March 1, 2019

Consolidated Baggage Inspection System (CBIS)



- Total Project Cost: \$29,597,065
 - PFC \$14,498,252
 - TSA \$12,098,814
 - Airport \$2,999,999

- 32,116 sq. ft. addition to consolidate the baggage and inspection system make-up area
- Live September 5, 2018

	Project Costs												
Capital Projects	Total Project Budget	5 year CIP	FY 2019 Project Cost	2020 to 2023 Project Cost	Totals FY 19 to FY 23 (5 Year CIP)								
					PFC#7	PFC#8	PFC#9	AIP	2018 Bonds	Other (OTA / CFC)	Airport	1	
HVAC Annual Upgrades FY 16-21	1,500,000	750,000	250,000	500,000							750,000	Τ	
Runway 4-22 Reconstruction & Taxiway System Construction	31,685,962	14,378,273	14,378,273			12,210,799		2,017,474	•		150,000	1	
Checked Baggage Inspection System (Design and Construction)	29,597,065	5,358,273	5,358,273	-		3,858,273		-	1	1,000,000	500,000		
Realignment & Extension of TWY V and Expansion of FBD Ramp (Design)	666,000	666,000	500,000	166,000				590,000	1	-	76,000	1	
Escalators - Main Up (2)	800,000	400,000	400,000	-	400,000			•	•		-		
Airport Landscape Improvements	11,000,000	10,000,000	7,000,000	3,000,000					5,966,409		4,033,591		
PFC #8 Administration Costs	210,386	105,190	21,038	84,152		105,190	-	-	-		-	1	
Holiday Lights & Events Decorations	500,000	250,000	100,000	150,000						-	250,000	1	
Totals	75,959,413	31,907,736	28,007,584	3,900,152	400,000	16,174,262		2,607,474	5,966,409	1,000,000	5,759,591	Γ	

Total Project Budget include expenditures prior to FY19

31,907,736



EPIA 5 YEAR CIP

December 2018

	Project Costs													
Capital Projects	Total Project			2020 to 2023 Project Cost		Totals FY 19 to FY 23 (5 Year CIP)								
oughter regions	Budget 5 year	5 year CIP	FY 2019 Project Cost		PFC#7	PFC#8	PFC#9	AIP	2018 Bonds	Other (OTA / CFC)	Airport			
HVAC Annual Upgrades FY 16-21	1,500,000	750,000	250,000	500,000							750,000	Г		
Runway 4-22 Reconstruction & Taxiway System Construction	31,685,962	14,378,273	14,378,273	-	-	12,210,799	-	2,017,474	-	-	150,000	L		
Checked Baggage Inspection System (Design and Construction)	29,597,065	5,358,273	5,358,273			3,858,273				1,000,000	500,000	ģ		
Realignment & Extension of TWY V and Expansion of FBO Ramp (Design)	666,000	666,000	500,000	166,000	-		-	590,000			76,000	Ę		
Escalators - Main Up (2)	800,000	400,000	400,000	_	400,000		-	-	_		-	TE		
Airport Landscape Improvements	11.000.000	10.000.000	7,000,000	3.000.000	-	-	-		5,966,409		4.033.591	CONSTRUCTION		
PFC #8 Administration Costs	210,386	105,190	21,038	84,152		105,190	-		-		-	٥		
Holiday Lights & Events Decorations	500,000	250,000	100,000	150,000		-					250,000	1		
Convair Road and Old Rental Car Leaseholds	3,500,000	3,100,000	3,100,000							3,100,000		г		
Realignment & Extension of TWY V & Expansion of FBO Ramp	10,254,000	10,254,000	3,000,000	7,254,000		-	-	7,895,000	-	-	2,359,000	1		
Security Camera Upgrades	600,000	600,000	-	600,000	-	-	60,000	540,000	-	-	-			
Passenger Notification Systems (FIDS, BIDS, GIDS)	2,202,553	2,053,747	2,053,747	-	-	1,859,306	-	-	-	-	194,441	2		
Terminal General Improvements	3,700,000	3,417,808	1,417,808	2,000,000	-	-	-	-	1,500,000	-	1,917,808	DESIGN		
ET Learning Suite - SIDA Training and Record Keeping	200,000	200,000	200,000								200,000	2		
ARFF Remodel	2,409,255	2,409,255	2,409,255	-		1,303,336	-		840,480	-	265,439	1		
Lockheed Landscaping	550,000	550,000	-	550,000		-	-	-	-	-	550,000	ı		
Parking Lot Infrastructure Improvements	1,250,000	1,250,000	750,000	500,000				-	-	-	1,250,000	L		
Automatic Commercial Vehicle Tracking - Taxis and Shuttles	200,000	200,000	200,000	-	-	-					200,000	П		
Perimeter Roads	5,208,074	5,208,074	5,208,074	-	-	-	-	4,381,267	-	-	826,807	1		
Mill & Replace Runway 8R-26L (Design)	500,000	500,000	-	500,000	-	-	-		-	-	500,000	1		
Mill & Replace Runway 8R-26L	8,820,000	8,820,000	-	8,820,000		-		7,938,000	-	-	882,000			
ARFF Safety Equipment	40,000	40,000	-	40,000				36,000	-	-	4,000			
NASA Improvements (To include Roof & Wash Rack)	900,000	900,000	450,000	450,000							900,000			
IT Capital Enterprise Fund Recovery	1,761,008	798,882	266,294	532,588	-	-	-	-	-	-	798,882	1		
Terminal Ramp Light Upgrade	2,000,000	2,000,000	-	2,000,000	-	•	1,800,000		-	-	200,000	1		
Cargo Ramp Light Upgrade	1,500,000	1,500,000	-	1,500,000			1,350,000		-	-	150,000			
Airport Industrial Park Monuments	350,000	337,640	337,640	-			-		-	-	337,640			
Rollup Door Replacement	250,000	250,000	250,000								250,000	PROGRAMMED		
Relocation of TWY M (Design)	546,136	546,136	-	546,136		-		491,522		-	54,614	5		
Relocation of TWY M	4,731,174	4,731,174	-	4,731,174				4,258,057	-	-	473,117	ă		
Runway Turn-offs (TWY S, T, U, V, F)	5,270,100	5,270,100		5,270,100			527,010	4,743,090				ĕ		
RWY 8 APCH / 5-Node Intersection Remediation (Design)	914,618	914,618	914,618	•	-	•	-	823,156	-	-	91,462	2		
RWY 8 APCH / 5-Node Intersection Remediation	8,231,565	8,231,565	-	8,231,565		•	-	7,408,408	-	-	823,157			
Taxiway U from Customs Ramp to Twy V (Mill and Overlay) (Design)	130,000	130,000	-	130,000				117,000	-	-	13,000			
Taxiway U from Customs Ramp to Twy V (Mill and Overlay)	1,170,000	1,170,000		1,170,000	-		117,000	1,053,000						
Reconstruct TWY "K2" & "J" North of TWY "K", & New Connector from Ramp to TWY "J" (Design)	800,000	800,000	800,000	-		-	-	-	-		800,000			
Reconstruct TWY "K2" & "J" North of TWY "K", & New Connector from Ramp to TWY "J" Reconstruct & Mill/Replace TWY "X1" & New Connector from Ramp to TWY "J"	6,292,610	6,292,610	-	6,292,610			307,096	5,509,751	-		475,763	-		
(Design)	800,000	800,000		800,000			-	720,000	-		80,000	1		
Reconstruct & Mill/Replace TWY "K1" & New Connector from Ramp to TWY "J"	6,794,410	6,794,410		6,794,410		-	3,353,410	3,441,000				╄		
Totals	157,834,916	111,977,755	49,365,020	62,612,735	400,000	19,336,904	7,514,516	51,962,725	8,306,889	4,100,000	20,356,721			

Total Project Budget include expenditures prior to FY19



QUESTIONS/COMMENTS

Terry Sharpe

Assistant Director – Aviation Development